Cowry Daily Market Insight 18 April 2024

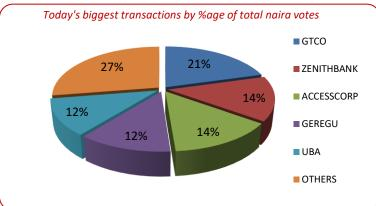
MPR: 24.75%

Mar'24 Inflation Rate: 33.20% FY 2023 Real GDP: 2.74%

Weak Sentiment Persists as ASI Pullback by 6bps; Naira Dips 7.58% Against Dollar in FX Market.....

At the close of Thursday's trading session, the local bourse's All-Share Index declined by 6bps, closing at 99,845.91 points. Consequently, the market capitalization of listed equities dropped by N35.85 billion, closing at N56.47 trillion. Trading activity levels also decreased, with total deals, volume, and value plunging by 14.86%, 11.39%, and 4.77%, totaling 7,726 trades, 285.91 million units, and N5.54 billion, respectively. The Exchange also saw more declining stocks (19) than advancing ones (16). Leading the losers' chart were UCAP (-9.73%), CONHALLPLC (-9.70%), CWG (-9.52%), CHAMS (-9.14%), and SUNUASSUR (-8.26%), all experiencing significant share price reductions. Performance across sub-sectors displayed varied trends. The Insurance and Consumer Goods indices advanced by 0.03% and 0.14%, respectively, while the Oil/Gas and Industrial Goods indices remained steady from the previous session. However, the Banking index declined by 0.63%. ACCESSCORP emerged as the most traded stock in terms of volume, with 43.98 million units traded across 703 deals, while GTCO led in traded value, amounting to N1.14 billion.





MARKET STATISTICS	CLOSE	PREVIOUS	TODAY'S%	YTD %
All Share Index (ASI)	99,845.91	99,909.54	(0.06)	33.531
Deals	7,726	9,074	(14.86)	
Volume (millions)	285.91	322.66	(11.39)	
Value (₩' Millions)	5,542.63	5,820.46	(4.77)	
Market Cap (¥' billions)	56,469.49	56,505.34	(0.06)	38.008

SECTORED INDICES	CLOSE	PREVIOUS	TODAY'S % Δ
NGX BANKING	811.42	816.54	-0.63
NGX INSURANCE	380.18	380.06	0.03
NGX CONSUMER GOODS	1,589.44	1,587.26	0.14
NGX OIL/GAS	1,290.74	1,290.74	0.00
NGX IND	4,686.59	4,686.59	0.00
Source: NGV Cowny Bossarch			

TENOR	NIBOR as @ 18/04/2024	NIBOR as @ 17/04/2024	PPT
Overnight	32.4700	32.9300	-0.46
1 Month	25.3800	24.7500	0.63
3 Months	25.9200	25.4600	0.46
6 Months	26.3800	26.0700	0.31
Source: FMDQ			

TENOR	NITTY as @ 18/04/2024	NITTY as @ 17/04/2024	PPT
1Month	16.5000	14.9700	1.53
3 Months	17.7100	17.3400	0.37
6 Months	19.6000	19.4500	0.15
12 Months	25.1600	25,2200	-0.06

Bond Name	Maturity (Years)	Bid Price	Daily	Offeryield	Yield YTD PPT Δ
16.29% FGN MAR 2027	10	93.95	0.00	19.07%	0.060
12.50% FGN MAR 2035	15	70.38	0.00	19.02%	0.041
16.25% FGN APR 2037	20	87.21	0.00	18.93%	0.035
12.98% FGN MAR 2050	30	71.09	-0.13	18.33%	0.022

So	uro	e:	FΝ	1DC

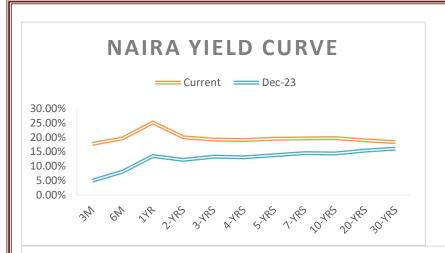
Source: FMDO

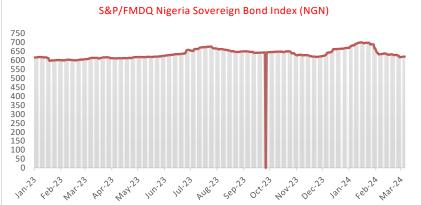
EurobondName	Maturity (Years)	Bid Price	Daily Δ	Offer Yield	Yield YTD PPT Δ
6.50 NOV 28, 2027	10	92.57	0.32	8.96%	0.003
7.69% FEB 23, 2038	20	78.63	0.53	10.69%	0.006
7.62% NOV 28, 2047	30	74.30	0.76	10.61%	0.007

Source: FMDQ



Cowry Daily Market Insight 18 April 2024





USD/NGN Exchange Rate	18/04/2024	Previous	Daily %
I&E FX	₩1,154.08	₩1,072.74	7.58%
Parallel	₩1,055	₩1,045	0.96%

Major Currencies & Commodities	18/04/2024	Daily %	Yearly %
EURUSD	1.0658	-0.10%.	-2.68%.
GBPUSD	1.245	-0.03%.	0.11%
USDZAR	19.1432	0.71%	5.23%
USDEGP	48.3342	-0.44%.	56.67%
Crude Oil, \$/bbl	82.304	-0.47%.	3.93%
Brent, \$/bbl	86.801	-0.56%.	4.90%
Natural Gas, \$/MMBtu	1.766	3.16%	-20.83%.
Coal, \$/T	139.5	2.27%	-25.92%.
Gold, \$/t.oz	2381.2	0.56%	19.34%
Wheat, \$/Bu	540.08	-2.20%.	-20.71%.
Palm Oil, MYR/T	3989	-0.62%.	6.80%
Cocoa, \$/T	10999	5.57%	256.38%

Money Market

In the money market, the Overnight NIBOR decreased by 0.46% to close at 32.47%, reflecting liquidity ease in the system. Likewise, Key money market rates like the open repo rate (OPR) and overnight lending rate (OVN) nosedived to conclude at 30.21% and 31.30%, respectively.

In the Nigerian Interbank Treasury Bills market, the Nigerian Interbank Treasury Bills True Yield (NITTY) increased across most maturity gauges. However, In the secondary market for Nigerian Treasury Bills, the average yield declined marginally by 0.01% to close at 17.45%.

Bond Market

In the secondary market for FGN Bonds, the average yield inched higher by 0.01% to close at 19.26%.

In Nigeria's sovereign Eurobonds market, trading activity exhibited a bullish trend, resulting in a decline in the average yield by 0.09% to 9.95%

Foreign Exchange Market

In the foreign exchange market, the Naira depreciated by 7.58% at the official market, closing at ₦1,154.08 to the dollar. In the Parallel market, the Naira closed at ₦1,055 to the dollar.

Global Commodity Market

At 3:30 p.m. GMT+1, oil prices experienced a notable downturn, characterized by a negative shift. Specifically, Brent crude saw a decline of 0.56%, settling at \$86.80 per barrel, while WTI crude also exhibited a decrease, dipping by 0.47% to \$82.30 per barrel.

Source: FMDQ, Trading Economics, OilPrice.com, S&P Dow Jones, Cowry Research



Cowry Daily Market Insight 18 April 2024

Corporate Bond Issuer	Description	Issue Date	Maturity Date	Coupon (%)	Yield (%)	Daily ∆
DANGOTE CEMENT PLC	11.25 DANGCEM IA 30-MAY-2024	26-May-21	30-May-24	11.25	17.98	0.00
FLOUR MILLS OF NIGERIA PLC	11.10 FLOURMILLS IIIB 27-FEB-2025	27-Feb-20	27-Feb-25	11.10	23.66	0.01
LAPO MFB SPV PLC	13.00 LAPO MFB II 30-MAR-2025	30-Mar-20	30-Mar-25	13.00	21.05	0.01
DANGOTE CEMENT PLC	12.50 DANGCEM I 30-APR-2025	24-Apr-20	30-Apr-25	12.50	22.76	0.02
UNITED CAPITAL PLC	12.50 UNICAP I 28-MAY-2025	28-May-20	28-May-25	12.50	21.65	0.01
PARTHIAN PARTNERS FUNDING SPV PLC	13.50 PAPF SPV I 27-Jul-2025	27-Jul-22	27-Jul-25	13.50	21.81	0.01
UNION BANK OF NIGERIA PLC	15.75 UNION II 3-SEP-2025	07-Sep-18	03-Sep-25	15.75	21.02	0.01
STERLING INV. MGT. PLC	16.25 STERLING INV. II 6-OCT-2025	05-Oct-18	06-Oct-25	16.25	23.24	0.01
WEMA FUNDING SPV PLC	16.50 WEMA FUNDING SPV II 12-OCT- 2025	12-Oct-18	12-Oct-25	16.50	23.28	0.01
CORONATION MB FUNDING SPV PLC	6.25 CORO MB SPV I 30-NOV-2025	30-Nov-20	30-Nov-25	6.25	21.81	0.01
FLOUR MILLS OF NIGERIA PLC	5.50 FLOURMILLS IV A 15-DEC-2025	14-Dec-20	15-Dec-25	5.50	20.38	0.01
CARDINALSTONE FINANCING SPV PLC	7.00 CARDINAL SPV I 30-DEC-2025	30-Dec-20	30-Dec-25	7.00	20.87	0.01
FSDH FUNDING SPV PLC	8.50 FSDH SPV PLC IA 16-FEB-2026	16-Feb-21	16-Feb-26	8.50	20.27	0.00
FSDH FUNDING SPV PLC	8.00 FSDH SPV PLC IB 16-FEB-2026	16-Feb-21	16-Feb-26	8.00	20.27	0.00
MECURE INDUSTRIES FUNDING SPV PLC	13.00 MECURE SPV PLC I 31-MAR-2026	31-Mar-21	31-Mar-26	13.00	22.68	0.01
FLOUR MILLS OF NIGERIA PLC	14.5 FLOURMILL I 9-MAY-2026	09-May-23	09-May-26	14.50	21.21	0.01
DANGOTE CEMENT PLC	12.50 DANGCEM IB 30-MAY-2026	26-May-21	30-May-26	12.50	20.15	0.00
ACCESS BANK PLC	15.50 ACCESS BANK 23-JUL-2026	23-Jul-19	23-Jul-26	15.50	22.41	0.01
MTN NIGERIA COMMUNICATIONS PLC	13.50 MTNN IA 30-SEP-2026	30-Sep-22	30-Sep-26	13.50	20.11	0.00
SUNDRY FOODS FUNDING SPV PLC	13.50 SUNDRY SPV PLC I 15-DEC-2026	15-Dec-21	15-Dec-26	13.50	20.76	0.01
EAT & GO FINANCE SPV PLC	14.25 EAT & GO FINANCE SPV 17-DEC- 2026	17-Dec-19	17-Dec-26	14.25	22.30	0.01
DANGOTE CEMENT PLC	11.85 DANGCEM IIA 30-APR-2027	27-Apr-22	30-Apr-27	11.85	20.34	0.00
AXXELA FUNDING 1 PLC	14.30 AXXELA I 20-MAY-2027	20-May-20	20-May-27	14.30	22.10	0.01
ACCELEREX SPV PLC	14.00 ACSP I 15-JUN-2027	15-Jun-22	15-Jun-27	14.00	22.38	0.00
NOVAMBL INVESTMENTS SPV PLC	12.00 NOVAMBL SPV I 23-JUL-2027	23-Jul-20	23-Jul-27	12.00	23.37	0.00
UNICAP	15.00 UNICAP II 14-SEP-2027	14-Sep-22	14-Sep-27	15.00	21.41	0.00
*NMRC	7.20 NMRC III 2-NOV-2027	02-Nov-20	02-Nov-27	7.20	22.71	0.00
VIATHAN FUNDING PLC	16.00 VIATHAN (GTD) 14-DEC-2027	15-Dec-17	14-Dec-27	16.00	20.15	0.00

www.cowryasset.com



Corporate Bond Issuer	Description	Issue Date	Maturity Date	Coupon (%)	Yield (%)	Daily Δ
FLOUR MILLS OF NIGERIA PLC	6.25 FLOURMILLS IV B 14-DEC-2027	14-Dec-20	14-Dec-27	6.25	21.12	0.00
BUA CEMENT PLC	7.50 BUACEM I 30-DEC-2027	30-Dec-20	30-Dec-27	7.50	20.19	0.00
*ARADEL HOLDINGS PLC	17.00 ARAD I 13-JAN-2028	13-Jan-23	13-Jan-28	17.00	20.15	0.00
MTN NIGERIA COMMUNICATIONS PLC	13.00 MTN COM PLC I 5-MAY-2028	05-May-21	05-May-28	13.00	20.44	0.00
DANGOTE CEMENT PLC	13.50 DANGCEM IC 30-MAY-2028	26-May-21	30-May-28	13.50	20.51	0.00
C&I LEASING PLC	15.50 C&I LEASING II 3-JUN-2028	03-Jun-21	03-Jun-28	15.50	21.75	0.00
CERPAC RECEIVABLES FUNDING SPV PLC	14.50 CERPAC-SPV III 15-JUL-2028	10-Sep-21	15-Jul-28	14.50	22.47	0.00
SUNDRY FOODS FUNDING SPV PLC	16.00 SUNDRY SPV PLC II 23-OCT-2028	23-Oct-23	23-Oct-28	16.00	20.46	0.00
ARDOVA PLC	13.30 ARDOVA PLC IA 12-NOV-2028	12-Nov-21	12-Nov-28	13.30	20.64	0.00
EAT & GO FINANCE SPV PLC	13.25 EAT & GO FINANCE SPV 8-MAR-2029	08-Mar-22	08-Mar-29	13.25	22.39	0.00
PRESCO PLC	12.85 PRESCO PLC 5-APR-2029	05-Apr-22	05-Apr-29	12.85	21.29	0.00
DANGOTE CEMENT PLC	12.35 DANGCEM IIB 30-APR-2029	27-Apr-22	30-Apr-29	12.35	20.74	0.00
UNION BANK OF NIGERIA PLC	16.20 UNION III 27-JUN-2029	27-Jun-19	27-Jun-29	16.20	22.98	0.00
DANGOTE INDUSTRIES FUNDING PLC	12.75 DANGIFP IA 19-JUL-2029	19-Jul-22	19-Jul-29	12.75	21.48	0.00
GEREGU POWER PLC	14.50 GERP 28-JUL-2029	28-Jul-22	28-Jul-29	14.50	22.23	0.00
*NMRC	14.90 NMRC I 29-JUL-2030	29-Jul-15	29-Jul-30	14.90	20.46	0.00
TSL SPV PLC	10.00 TSL SPV I (GTD) 6-OCT-2030	06-Oct-20	06-Oct-30	10.00	22.01	0.00
FBNQ MB FUNDING SPV PLC	6.25 FBNQ MB SPV II 16-DEC-2030	16-Dec-20	16-Dec-30	6.25	20.74	0.00
FIDELITY BANK PLC	8.50 FIDELITY I 7-JAN-2031	07-Jan-21	07-Jan-31	8.50	20.74	0.00
PRIMERO BRT SECURITISATION SPV PLC	17.00 PRIMERO BRT-SPV 27-OCT-2031	24-May-19	27-Oct-31	17.00	22.56	0.00
MTN NIGERIA COMMUNICATIONS PLC	12.75 MTN COM PLC II 4-NOV-2031	04-Nov-21	04-Nov-31	12.75	20.73	0.00
ARDOVA PLC	13.65 ARDOVA PLC IB 12-NOV-2031	12-Nov-21	12-Nov-31	13.65	21.20	0.00
GPC-SPV COMPANY PLC	13.00 GPC SPV PLC (GTD) 23-NOV-2031	23-Nov-21	23-Nov-31	13.00	20.56	0.00
PAT DIGITAL INFRA FUND SPV PLC	13.25 PAT SPV PLC (GTD) 2-FEB-2032	02-Feb-22	02-Feb-32	13.25	20.86	0.00
DANGOTE CEMENT PLC	13.00 DANGCEM IIC 30-APR-2032	27-Apr-22	30-Apr-32	13.00	21.37	0.00
DANGOTE CEMENT PLC	13.00 DANGCEM IIC 30-APR-2032	19-Jul-22	19-Jul-32	13.50	21.59	0.02
MTN NIGERIA COMMUNICATIONS PLC	14.50 MTNN IB 30-SEP-2032	30-Sep-22	30-Sep-32	14.50	20.87	0.04
DANGOTE INDUSTRIES FUNDING PLC	13.50 DANGIFP IB 19-JUL-2032	19-Jul-22	19-Jul-32	16.75	21.88	0.06
*NMRC	13.80 NMRC II 15-MAR-2033	21-May-18	15-Mar-33	13.80	20.66	0.00
GEL UTILITY FUNDING SPV PLC	15.15 GEL UTILITY-SPV (GTD) 28-AUG-2034	28-Aug-19	28-Aug-34	15.15	21.31	0.00
LFZC FUNDING SPV PLC	13.25 LFZC II 16-MAR-2042	10-May-22	16-Mar-42	13.25	19.93	0.00
LFZC FUNDING SPV PLC	15.25 LFZC III 29-MAR-2043	29-Mar-23	29-Mar-43	19.76	19.86	0.00
FCMB GROUP PLC	16.00 FCMB I (PERP)	16-Feb-23	-	16.00	21.53	0.00
FCMB GROUP PLC	16.00 FCMB II (PERP)	24-Oct-23	-	16.00	20.76	0.00

www.cowryasset.com



www.cowryasset.com